3M

Scotchcast[™] Electrical Resin 10

Two-Part, Room-Curing, Class B, Semiflexible, Filled, Thixotropic, Epoxy Liquid Resin

Data Sheet

Product Description

3M™ Scotchcast™ Electrical Resin 10 has a thixotropic (heavy paste) consistency that makes it useful for applications requiring a thick coating. a heavy layer, applied by spatula, extrusion, buttering or trowelling, cures with minimum sagging. The cured resin exhibits good physical properties, such as high thermal and mechanical shock strength, strong adhesion, resistance to oil and fuel. It also exerts little stress on sensitive components. Typical applications include filling, patching, caulking, holding, spot repairing, lead anchoring and insulating by buttering end-turns of motor stator coils.

- Temperature rated Class B (130°C)
- General purpose, buttering and holding
- High thermal and mechanical shock resistance
- · Resistance to oil and fuel

Handling Properties

Wt 1:1
Vol (%) 48:52
A = Paste
B = Paste
Mixed = Paste
A = 1.656 kg/l (13.82 lbs/gal)
B = 1.548 kg/l (12.92 lbs/gal)
A = 232°C (450°F)
B = 238°C (460°F)
30 min. @ 60°C (140°F)
23°C (75°F) 24-48 hrs
60°C (140°F) 2 hrs
95°C (203°F) 1 hr

Test Methods

 Fed. Std. No. 406, Method 1021
 *3M Test Method

 *Fed. Std. No. 406, Method 1011
 *Fed. Std. No. 406, Method 4021

 *Fed. Std. No. 406, Method 1031
 *Fed. Std. No. 406, Method 4041

 *MIL-I-16923E
 *Fed. Std. No. 406, Method 4031

Typical Properties

*Not recommended for specification purposes. Product specifications will be provided upon request.

Property	Value*
Color	Brown
Specific Gravity (Cured)	1.55
Flammability ⁴	Self-extinguishing
Compressive Strength¹ (10% Compression)	3400 psi (239 kg/cm²)
Tensile Strength ²	1500 psi (105 kg/cm²)
Elongation ² (% @ break)	15
Flexural Strength ³ (1/2" x 1/2" Sample)	1000 psi (70 kg/cm²)
Electric Strength [®] (volts/mil) (1/8" [3.175 mm] Sample)	350 V/mil (13.8 kv/mm)
Hardness (Shore D)	70
Thermal Conductivity ⁴ (cal · cm/cm2 · sec · °C)	8.2 x 10 ⁻⁴
Coefficient of Linear Thermal Expansion ⁶ (23° C to 113°C) (length/unit length/°C)	8.6 x 10 ⁻⁵
Thermal Shock ⁵ 10 cycles - 55°C to 130°C 1/4" (6.350 mm) Olyphant Inserts	Passes
Thermal Shock ⁴ Boiling Water % Weight Gain 7 days Hardness Change, Shore D	Passes 2.2 -6
Mechanical Shock ⁴ (Ball drop, lbs.)	7.75 (3.5kg)
Moisture Absorption ⁶ %Weight gain, 240 hrs. @96 % R.H.	.44
Thermal Aging	
1000 hrs. @130°C % Weight Loss Hardness Change, Shore D Dielectric Constant ^s	2.0 15
(100 Hz @ 23°C) Dissipation Factor ⁶	5.3
(100 Hz @ 23 °C) Volume Resistivity ⁷ (Ohm-cm @ 23°C)	0.10 1 x 10 ¹²

Note: These are typical values and should not be used for specification purposes.

Usage Information

Mixing

Mix the separate parts before removing them from their containers. Warming to 60°C (140°F) facilitates this process. (Gel time is approximately 30 minutes @ 60°C). Thoroughly mix parts A and B in the correct proportions. Note: Mechanical means are preferable. Small quantities can be easily mixed on a flat plate to ensure thorough blending.) Mix until the color is uniform or a homogeneous mixture is achieved.

Deaerating

Scotchcast Resin 10 is so thick that evacuating entrapped air is not suggested.

Curing

Where minimum stress and maximum thermal shock resistance are required, the ambient temperature cure cycle is recommended. If an oven cure is used, time should be added to the cure cycle to allow the resin to reach the curing temperature. Cure using cycles shown under **Handling Properties.** Where higher temperatures are not objectionable and the size of the casting not excessive, the resin can be quick-cured in one hour at 95°C (203°F).

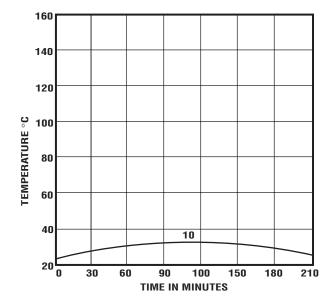
Storage

Both parts of this resin system should be stored at temperatures between 20 to 30 degrees Celsius, and 30% to 60% relative humidity. When not in use, containers should be kept tightly closed. Storage at conditions outside those suggested may compromise the performance of the resin.

Handling and Safety Precautions

Read all Health Hazard, precautionary and First Aid statements found in the Material Safety Data Sheet (MSDS) and/or product label of chemicals prior to handling or use.

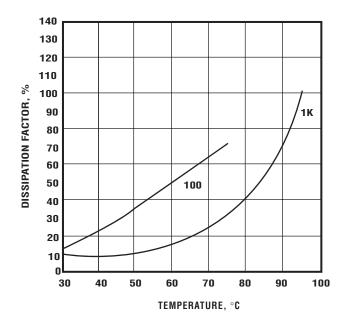
EXOTHERMIC HEAT RISE (1 LB. SAMPLE)

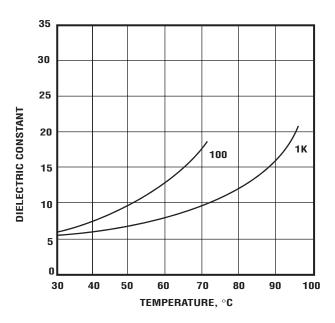


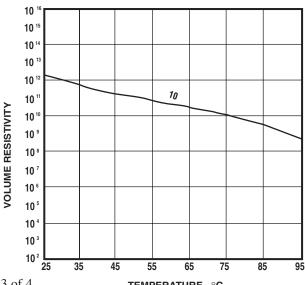
DISSIPATION FACTOR Fed. Std. 406, Method 4021 (Test Frequencies in Hertz)

DIELECTRIC CONSTANT Fed. Std. 406, Method 4021 (Test Frequencies in Hertz)

VOLUME RESISTIVITY (OHM-CM) Fed. Std. 406, Method 4041







Page 3 of 4

TEMPERATURE, °C

3M and Scotchcast are trademarks of 3M Company.

Important Notice

All statements, technical information, and recommendations related to 3M's products are based on information believed to be reliable, but the accuracy or completeness is not guaranteed. Before using this product, you must evaluate it and determine if it is suitable for your intended application. You assume all risks and liability associated with such use. Any statements related to the product which are not contained in 3M's current publications, or any contrary statements contained on your purchase order shall have no force or effect unless expressly agreed upon, in writing, by an authorized officer of 3M.

Warranty; Limited Remedy; Limited Liability. This product will be free from defects in material and manufacture for a period of one (1) year from the date of purchase. 3M MAKES NO OTHER WARRANTIES INCLUDING, BUT NOT LIMITED TO, ANY IMPLIED WARRANTY OF MERCHANTABILITY OR FITNESS FOR A PARTICULAR PURPOSE. If this product is defective within the warranty period stated above, your exclusive remedy shall be, at 3M's option, to replace or repair the 3M product or refund the purchase price of the 3M product. Except where prohibited by law, 3M will not be liable for any loss or damage arising from this 3M product, whether direct, indirect, special, incidental or consequential regardless of the legal theory asserted.



Electrical Markets Division

www.3M.com/electrical/oem

6801 River Place Blvd. Austin, TX 78726-9000 800/676-8381 Fax: 800/828-9329

